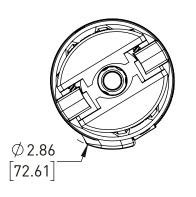
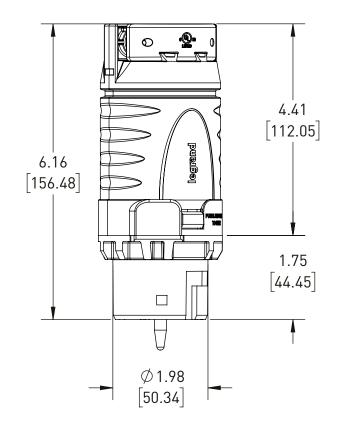
REVISIONS REV. EC. NO. DATE DESCRIPTION CREATED BY CHECKED BY RELEASE 3/8/2024 JR

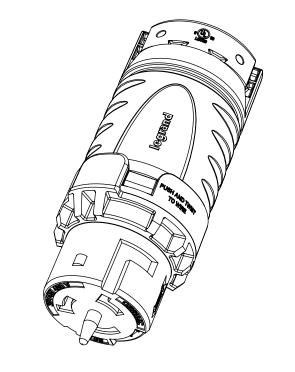






ENVIRONMENTAL MATERIAL REQUIREMENTS

MATERIALS, PRODUCTS, PARTS AND ASSEMBLIES PROVIDED UNDER THIS DRAWING MUST MEET THE REQUIREMENTS DETAILED IN THE LATEST REVISION OF THE LEGRAND, NORTH & CENTRAL AMERICA CORPORATE ENVIRONMENTAL MATERIAL REQUIREMENTS (EMR) DOCUMENT EMS-009. ANY DEVIATION FROM THE EMR REQUIREMENTS MUST BE APPROVED BY AN AUTHORIZED REPRESENTATIVE OF LEGRAND PRODUCT ENGINEERING IN WRITING. THE LATEST EMR DOCUMENT IS AVAILABLE ON REQUEST.



	Unspecified Tol. Frac ±1/64	Tool Number:	Finish:	Drawing Title CUSTOMER DRAWIN	G	
	Angles ±1.0	Material:		CS8164C		
		Part Weight:		Scale: 1:2	 o Z	
		Created By: Josh RYAN	Date: 3/8/2024	니 legrand	Sheet:	Orawing N
		Checked By:	Date:	Model Number: CS8164C		Rocom [
	Do Not Scale Drawing	NOTICE: Proprietary and confidential information of Pass & Seymour/Legrand. Reproduction or disclosure prohibited under penalty of law.				Rev.

- BASE CATALOG NUMBER- CS8164C ELECTRICAL RATING: 3P/4W 50A 480V
- 3RD PARTY LISTING:
 - cULus LISTED:

 - File Number E146159 Standard UL498, Attachment Plugs and Receptacles
 - Standard CSA-C22.2 No. 42, General Use Receptacles and Attachment Plugs
- TERMINATIONS:
 - Back wire set screw terminals
 - #8 TO#4 AWG WIRE
- USE COPPER WIRE ONLY
- MATERIAL: NYLON